GOLDCREST CRESCENT, WYNYARD, TS22 5FT



- We Think You're Going to Love This Super-Smart Modern Detached House with Four Double Bedrooms
- Built in 2017 by David Wilson Homes to Their 'Shenton' Design
- The Layout & Location is Fine-Tuned for Growing Families
- The Sunny Southerly Facing Garden is Not Directly Overlooked from the Rear
- Fabulous Open Plan Kitchen/Diner with Super-Smart Modern Units
- Detached Garage & Driveway
- Really Useful Utility Room & Cloakroom/WC

£310,000



www.michaelpoole.co.uk

GOLDCREST CRESCENT, TS22 5FT



The internal layout of this superior, very modern 'Shenton' design David Wilson built detached house is incredibly family friendly and has been updated from the standard design by the current owners.

There's an impressive 1,270 sq. ft of meticulous kept, tastefully decorated, and free-flowing accommodation which comprises briefly entrance hall with a cloakroom/WC, main lounge, utility room and a lovely large open plan living/eat-in kitchen with super smart modern grey cabinets and French doors opening onto the patio and rear garden. The first floor has four double bedrooms, en-suite to bedroom one and a stunning family bathroom. The rear garden has a southerly facing aspect with a couple of well-placed patios and lawn.

Numerous other attractions include, solar panels, UPVC double glazed windows and modern grey composite front door. Gas central heating, long driveway for a number of cars and detached garage that has been converted to storage room. It's also a very simple chain free sale.

GROUND FLOOR

ENTRANCE HALL - Composite entrance door to a spacious entrance hall with radiator and staircase to the first floor.

CLOAKROOM/WC - Fitted with a modern two-piece suite comprising wash hand basin, low level WC, radiator, half granite tiled walls, woodgrain effect laminate flooring and electric extractor fan.

FRONT LOUNGE - 5.58m x 3.38m (18'4" x 11'1") With bay window and radiator.

OPEN PLAN LIVING/DINING/KITCHEN AREA - 7.65m x 4.5m (25'1" x 14'9")

Upgraded from the standard design and featuring grey wall, drawer, and floor units with complementary marble work surface and breakfast bar. Five ring induction hob with granite splashback and brushed steel electric extractor fan over, integrated oven and grill, dishwasher and room for a fridge freezer. Radiator, tiled floor, LED downlights and French doors open to the southerly facing garden.

UTILITY AREA - 1.96m x 1.88m (6'5" x 6'2")

With white high gloss wall and floor units, complementary wood effect work surface, plumbing for washing machine and dishwasher, enclosed cupboard housing the wall mounted gas boiler, tiled floor and a composite door opens to the side aspect.

TO VIEW: Tel: 01642 955140 10 Town Square, Billingham, TS23 2LY



www.michaelpoole.co.uk

FIRST FLOOR

BEDROOM ONE - 4.45m (14'7") (max) x 4.04m (13'3") (max)

With radiator, panelled feature wall and built-in wardrobes with mirror sliding doors.

EN-SUITE - Fitted with a white modern three-piece suite comprising shower cubicle with glass shower screen and shower over, wash hand basin and WC. Part tiled walls, electric extractor fan, radiator, and woodgrain effect vinyl flooring.

BEDROOM TWO - 3.53m x 3.53m (11'7" x 11'7")

With radiator and built-in wardrobes with mirror sliding door.

BEDROOM THREE - 3.12m x 2.82m (10'3" x 9'3")

With radiator and built-in wardrobes.

BEDROOM FOUR - 3.45m x 2.06m (11'4" x 6'9") With radiator.

BATHROOM - Upgraded from the original design and featuring an ultra-modern suite comprising freestanding bath with mixer tap and shower attachment over, vanity sink unit with wash hand basin and mixer tap, low level WC, pattern tiled floor, part subway tiled walls and electric extractor fan.

EXTERNALLY

GARDENS - Externally to the front there are mature bushes with wrought iron gate and lawned front garden with flagstone pathway to the front entrance door. To the rear there is an enclosed garden which is not directly overlooked to the rear and has a southerly facing aspect. There is a flagstone patio area, lawn, outside tap, and a further timber decked patio and gravel area to the rear catching the evening sun.

DETACHED GARAGE - A block paved driveway for a number of cars leads to a single garage with an up and over door, boarded, skimmed, UPVC French doors, LVT flooring, LED spotlights, power and light.

Mains Utilities Gas Central Heating Mains Sewerage No Known Flooding Risk No Known Legal Obligations Standard Broadband & Mobile Signal No Known Rights of Way Estate Service Charge


AGENTS REF: - MH/LS/BIL220413/27062022

Council Tax Band: E Tenure: Freehold

TO VIEW: Contact our Billingham office on Tel: 01642955140



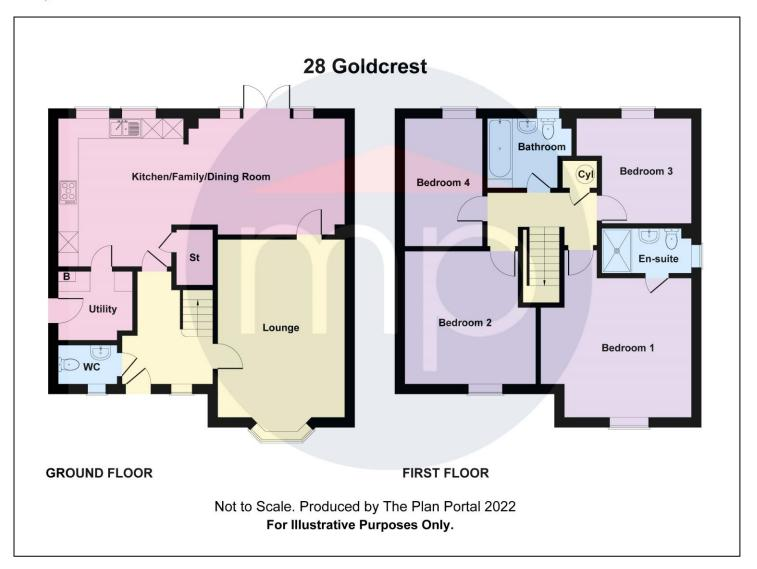
GOLDCREST CRESCENT, TS22 5FT



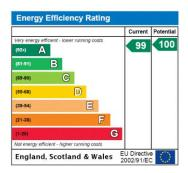
GOLDCREST CRESCENT, TS22 5FT



OnTheMarket.com



The information provided about this property does not constitute or form part of an offer or contract, nor may be it be regarded as representations. All interested parties must verify accuracy and your solicitor must verify tenure and lease information, fixtures and fittings and, where the property has been recently constructed, extended or converted, that planning/building regulation consents are in place. All dimensions are approximate and quoted for guidance only, as are floor plans which are not to scale, and their accuracy cannot be confirmed. Reference to appliances and/or services does not imply that they are necessarily in working order or fit for the purpose. We offer our clients an optional conveyancing service, through panel conveyancing firms, via MWU and we receive on average a referral fee of one hundred and thirty pounds, only on completion of the sale. If you do use this service, the referral fee is included within the amount that you will be quoted by our suppliers. All quotes will also provide details of referral fees payable.





TO VIEW: Contact our Billingham Office on Tel: 01642 955140 10 Town Square, Billingham, TS23 2LY



www.michaelpoole.co.uk